

PHINEAS AND FERB CARDS

MATERIALS


- □ Color printer
- ☐ Heavyweight paper (we suggest 65-pound cardstock)
- ☐ Glue
- ☐ Scissors

Note: Cutting intended for grown-ups only.

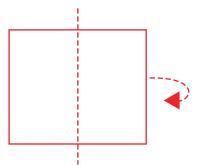
INSTRUCTIONS



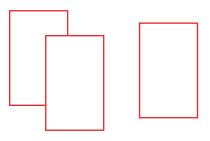
Print the cards on heavyweight paper. Set aside to dry.




Cut out the cards just inside the dotted lines. Fold the cards in half as indicated, lining up the edges.



Glue the cards on the inside and you have your very own PHINEAS AND FERB cards!







WATCH PHINEAS AND FERB ON DISNEY XD!